Contura `



RADIANCE

A warm welcome home

Electric fires

South States In the

80



Radiate style

The breathtaking Radiance electric fire series combines striking aesthetics and cutting edge technology, letting you instantly transform any interior. Offering a captivating, realistic flame picture in a choice of effects and colours, this designer fire is available in either wall mounted or inset versions, as well as a variety of sizes and styling options for optimal versatility. A choice of beautiful frames and eye-catching fuel effects allow for individual tailoring to your décor – radiating the utmost sophistication and style.







Innovation and inspiration





The Radiance series brings together stylish design and advanced flame technology to create an electric fire with truly mesmerising effects.

The stunning LED flame patterns give you the choice of two distinctive colours, so you can create the perfect mood for every occasion. Selecting the deep amber glow offers a warm and inviting atmosphere of a traditional fire, or alternatively the blue flame effect provides an eyecatching contemporary look. Each alluring flame picture features high and low brightness settings, letting you move between an ambient glow and radiant focal point. The flame pattern can also be operated without the heat, so you can enjoy the relaxing display even during the warmer summer months.

Wall mounted & inset options

The Radiance is offered as either a wall mounted or inset fire to suit your individual taste and the requirements of your room. Both versions are available in four different sizes, and can be further customised with a range of frame options. Whichever Radiance you choose, these designer fires will provide a striking centrepiece for your home.

All Radiance fires benefit from variable heat output between 1 or 2 kW and feature additional thermostatic control, or alternatively you can even enjoy the effect without the heat at all.



Fabulous frames and fuel effects

There are a variety of beautiful frames and styling options available across both wall mounted and inset versions of the Radiance, making it easy to find the right look for your décor.


The wall mounted Radiance incorporates Gazco's stateof-the-art Chromalight[™] LED backlighting on both Glass and Steel frames, effortlessly setting the atmosphere with its mood enhancing illumination. Colour psychology, the study of combining colours for effect, stems from the principle that through exposure to certain lighting you can reach greater levels of relaxation, focus, or even revitalise your mind and body. The 12 colour chromotherapy lighting system lets you either bask in the serenity of a soothing, gradually changing colour spectrum or using the handset, immerse yourself in your favourite aura – at the touch of a button.

The Radiance Inset is presented in a frameless Edge design; finishing flush to the wall, it creates a timeless, holein-the-wall centrepiece. For a bolder style choice, the Verve XS Frame adds a presence that can be appreciated from all angles thanks to its curving 3D form. The Verve XS is available in sophisticated Graphite which leave a distinctive lasting impression.

All models in the Radiance series come with a customisable fuel bed that provides a focal point even when the fire is off. The standard White and Clear Stone bed can optionally be upgraded to clear Crushed Glass or Glass Beads in either black or clear, to further enhance the flames.









White & Glass Stones

s Clear Crushed Glass

Black Glass Beads Clear Glass Beads

Creative control

Both wall mounted and inset Radiance fires come with a thermostatic remote control. The sleek handset gives you full control over the fire's host of features including heat output as well as flame effect brightness levels and colour, making it easy to create the perfect ambience from the comfort of your sofa. The remote control also lets you access the Radiance's convenient timer-off feature – perfect for gently falling asleep to the relaxing flames and comforting warmth.

5

 \mathcal{O}

D

555



Choosing your radiance fire



Wall mounted fires

page 8

With its easy hang-on-the-wall installation, the wall mounted Radiance lets you add an instant focal point to almost any room with no building work required. Needing only a standard three pin plug socket, you can easily add luxury to the lounge or ambience to the bedroom, in fact the Radiance can be installed in virtually any room in the home!

The additional semi-recess kit, which is also available, gives you the option of an even slimmer profile if desired by allowing you to partially set your Radiance into the wall.

Inset fires

page 14



For under-stated style, the Radiance Inset's frameless design creates a strikingly contemporary and integrated look. Fitting flush to the wall, the inset version ensures a streamlined, seamless appearance for the ultimate minimalist design statement. The optional Verve XS curved frame can be added for extra presence and aesthetic appeal.

Key features



Amber & Blue Flame Effect



Frame available in Graphite, Metallic Red & Ivory Inset fires available in



High Efficiency



Radiance size options

The Radiance wall mounted fire is available in a range of sizes to suit almost any interior. With their simple hang-on-the-wall installation and selection of stylish frames, these cutting edge fires let you easily add a stylish focal-point to any room. Offering up to 2.0 kW heat output they can instantly create a warm and inviting atmosphere.

The Radiance can be fitted almost anywhere you wish to create a warming visual or to add some localised heat. With no building work required, these fires are great not just for lounges, but for studies, kitchens, conservatories and even bedrooms – bringing style and sophistication to virtually any location.

The larger Radiance 150W and 190W fires effortlessly add presence to open-plan living areas, hallways and other more spacious settings where you wish to make a design statement as well as add a convenient heat source.

Wall mounted Radiance fires are available with an optional semirecess kit, allowing you to reduce the fires already slim depth by almost two thirds when fitted into a pre-constructed 90 mm wall cavity.

Wall mounted radiance dimensions (including frame)

	Width	Height	Depth
Radiance 80W	1280 mm	670 mm	Glass: 160 mm Steel: 175 mm
Radiance 100W	1480 mm	670 mm	Glass: 160 mm Steel: 175 mm
Radiance 150W	1980 mm	670 mm	Glass: 160 mm Steel: 175 mm
Radiance 190W	2380 mm	670 mm	Glass: 160 mm Steel: 175 mm








Radiance 80W



Radiance 100W



Radiance 150W



Radiance 190W





Radiance glass

The reflective solid Glass frame makes a stylish addition to the Radiance wall mounted range; available in either Black or White glass, each perfectly encapsulating the Radiance's flickering amber or blue flame effects.

The Glass frame features Gazco's innovative Chromalight 12-colour LED backlighting feature; radiating a spectrum of captivating colours so you can create the perfect backdrop for any occasion.

Please see front cover, page 5 and page 20 for additional images.

🔾 🌗 🗻 🖅

Finish choices

Black Glass

• White Glass

Heat output

1–2 kW (or flame effect only)

Efficiency

99%

Frame dimensions $w \times h \times d$

- Radiance 80W: 1280 × 670 × 160 mm
- Radiance 100W: 1480 × 670 × 160 mm
- Radiance 150W: 1980 × 670 × 160 mm
- Radiance 190W: 2380 × 670 × 160 mm

Fuel bed options

- White & Clear Stones (Standard)
- Clear Crushed Glass (Upgradeable)
- Black Glass Beads (Upgradeable)
- Clear Glass Beads (Upgradeable)





Radiance steel

With its simple yet modern design, the backlit Steel frame complements the Radiance beautifully to create an eye-catching showpiece with understated style. Presented in a smart Graphite finish, the Steel frame can also be customised with your choice of bold Metallic Red or striking Matt Ivory finishes.

The Steel frame features state-of-the-art LED backlighting, emitting an ambient glow in 12 evocative colours. The remote control lets you set the Radiance to smoothly and continuously cycle through each colour, lock to your desired tint, or turn them off altogether so you can simply enjoy the flames by themselves.

🔾 🌗 🚺 🛑 🚱

Finish choices

- Graphite
- Ivory
- Metallic Red

Heat output

1–2 kW (or flame effect only)

Efficiency

99%

Frame dimensions w × h × d

- Radiance 80W: 1280 × 670 × 175 mm
- Radiance 100W: 1480 × 670 × 175 mm
- Radiance 150W: 1980 × 670 × 175 mm
- Radiance 190W: 2380 × 670 × 175 mm

Fuel bed options

- White & Clear Stones (Standard)
- Clear Crushed Glass (Upgradeable)
- · Black Glass Beads (Upgradeable)
- Clear Glass Beads (Upgradeable)



Radiance inset size options

Radiance Inset fires are offered in a choice of four sizes, in either hole-in-the-wall or framed options to suit your personal tastes. Instantly catching the eye, these breathtaking designer fires will add a stylish warmth wherever they are installed.

From the compact Radiance Inset 85R to the expansive 195R, there will be a size to fit your setting whether you're looking to add style to your study or luxury to your lounge. The Inset can even be fitted into a wallpaper surround, allowing papering to the fire's edge for seamless integration with your interior styling.

All four sizes feature the same variable heat output between 1 kW and 2 kW and benefit from convenient thermostatic control.

Height



Radiance inset 85R



Radiance inset 105R



Radiance inset 135R



Radiance inset 195R



Radiance inset dimensions*

Radiance 85R	901 mm	336 mm
Radiance 105R	1101 mm	336 mm
Radiance 135R	1401 mm	336 mm
Radiance 195R	2001 mm	336 mm

* Dimensions given are those overall visible upon installation











Radiance inset edge

Presented as the frameless Edge, the Radiance Inset forms a striking hole-in-the-wall focal point – with its flawless lines and pure view of the mesmeric amber or blue flame effects.

The Inset Edge's streamlined design requires only a 180 mm preconstructed cavity for installation, allowing your home's interior to both frame and enhance this ultra-contemporary fire.

See front cover and pages 4, 15 and 23 for additional images.

Heat output

1 – 2 kW (or flame effect only)

Efficiency

99%

Dimensions w \times h^{\ast}

- Radiance Inset 85R: 901 × 336 mm
- Radiance Inset 105R: 1101 × 336 mm
- Radiance Inset 135R: 1401 × 336 mm
- Radiance Inset 195R: 2001 × 336 mm

Fuel bed options

- White & Clear Stones (Standard)
- Clear Crushed Glass (Upgradeable)
- Black Glass Beads (Upgradeable)
- Clear Glass Beads (Upgradeable)

* Dimensions given are those overall visible upon installation







RADIANCE INSET 135R VERVE XS IN GRAPHITE WITH CLEAR CRUSHED GLASS FUEL EFFECT



Radiance inset Verve XS

Making a bold visual statement, the Verve XS frame lends further presence to the Radiance Inset's sleek lines. With its subtle curving form, this three dimensional frame option adds depth to the fire and can be viewed from any angle in the room. Available in graphite, the eye-catching looks of the Verve XS will attract attention and leave a lasting impression.

See page 3 for additional image.



Finish choices

Graphite

Heat output

Efficiency

99%

(or flame effect only)

Frame dimensions w \times h \times d

- Radiance Inset 85R: 1200 × 532 × 56 mm
- Radiance Inset 105R: 1400 × 532 × 61 mm
- Radiance Inset 135R: 1700 × 532 × 69 mm
- Radiance Inset 195R: 2300 × 532 × 85 mm

Fuel bed options

- White & Clear Stones (Standard)
 - Clear Crushed Glass (Upgradeable)
 - Black Glass Beads (Upgradeable)
 - Clear Glass Beads (Upgradeable)

RADIANCE 190W GLASS IN BLACK GLASS WITH CLEAR CRUSHED GLASS FUEL EFFECT





Technical information – wall mounted fires

Wall mounted radiance information

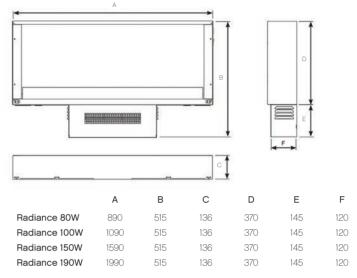
Product code	Frame	Finish	Overa	ll size ((mm)	Flame viewing	Heat	Efficiency
			w	h	d*	area (w×h)	output	
RADIANCE 80W								
219-003	Glass	Black Glass	1280	670	160	800 × 280	1–2 kW	99%
219-014	Glass	White Glass	1280	670	160	800 × 280	1–2 kW	99%
219-261	Steel	Graphite	1280	670	175	800 × 280	1–2 kW	99%
219-261RD	Steel	Metallic Red	1280	670	175	800 × 280	1–2 kW	99%
219-261IV	Steel	lvory	1280	670	175	800 × 280	1–2 kW	99%
RADIANCE 100W	/							
219-019	Glass	Black Glass	1480	670	160	1000 × 280	1–2 kW	99%
219-027	Glass	White Glass	1480	670	160	1000 × 280	1–2 kW	99%
219-274	Steel	Graphite	1480	670	175	1000 × 280	1–2 kW	99%
219-274RD	Steel	Metallic Red	1480	670	175	1000 × 280	1–2 kW	99%
219-274IV	Steel	lvory	1480	670	175	1000 × 280	1–2 kW	99%
RADIANCE 150W	/							
219-033	Glass	Black Glass	1980	670	160	1500 × 280	1–2 kW	99%
219-056	Glass	White Glass	1980	670	160	1500 × 280	1–2 kW	99%
219-286	Steel	Graphite	1980	670	175	1500 × 280	1–2 kW	99%
219-286RD	Steel	Metallic Red	1980	670	175	1500 × 280	1–2 kW	99%
219-286IV	Steel	lvory	1980	670	175	1500 × 280	1–2 kW	99%
RADIANCE 190W	/							
219-060	Glass	Black Glass	2380	670	160	1900 × 280	1–2 kW	99%
219-084	Glass	White Glass	2380	670	160	1900 × 280	1–2 kW	99%
219-293	Steel	Graphite	2380	670	175	1900 × 280	1–2 kW	99%
219-293RD	Steel	Metallic Red	2380	670	175	1900 × 280	1–2 kW	99%
219-293IV	Steel	lvory	2380	670	175	1900 × 280	1–2 kW	99%

*Depth of overall installation including 10mm deep wall mounting bracket.

Radiance optional fuel effects and accessories

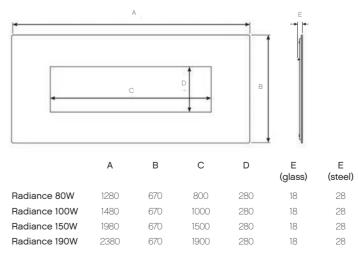
	Product codes				Product code	Description
Fuel effect	80W	100W	150W	190W	919-802	Radiance Semi-Recess Kit
Clear Crushed Glass	919-008	919-021	919-021	919-034	For a more minin	nalist installation, an optional semi-recess
Black Glass Beads	923-788	923-788	923-788	923-735		reducing the depth of the wall mounted
Clear Glass Beads	923-774	923-774	923-774	923-797	Radiance by rec	essing it in a pre-constructed 90 mm cavity.

Fire dimensions - wall mounted radiance



All dimensions in mm

Frame dimensions – wall mounted radiance



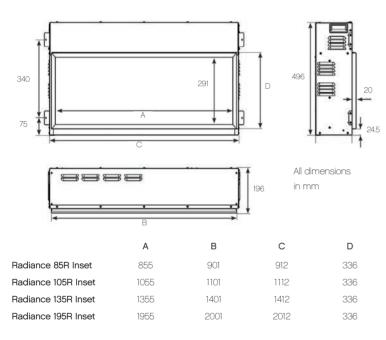
The above information is to assist you in your choice of a suitable Gazco Electric fire. It is not intended to be all the information required to install your fire. This can be obtained from your local Gazco retailer or you can download the full installation instructions from the Gazco website at www.gazco.com

Technical information – inset fires

Radiance inset edge information

Product code	Description	Flame viewing area (w × h)	Heat output	Efficiency
219-148	Radiance Inset 85R Edge	855 × 291	1–2 kW	99%
219-164	Radiance Inset 105R Edge	1055 × 291	1–2 kW	99%
219-170	Radiance Inset 135R Edge	1355 × 291	1–2 kW	99%
219-188	Radiance Inset 195R Edge	1955 × 291	1–2 kW	99%

Fire dimensions – Radiance inset



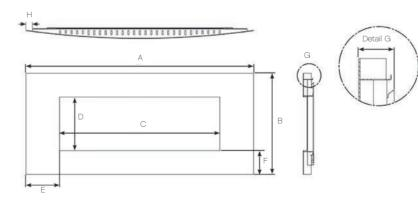
Radiance inset optional fuel effects

	Product codes								
Fuel effect	85R	105R	135R	195R					
Clear Crushed Glass	919-021	919-021	919-034	919-047					
Black Glass Beads	923-788	923-788	923-735	923-760					
Clear Glass Beads	923-774	923-774	923-797	923-751					

Radiance inset Verve XS information

					Frame dimensions, mm (see b							elow)
Product code	Frame	Finish	Heat output	Efficiency	A	В	С	D	Е	F	G	Н
RADIANCE 85R												
219-042	Verve XS	Graphite	1–2 kW	99%	1200	532	845	281	178	126	56	35
219-042RD	Verve XS	Metallic Red	1–2 kW	99%	1200	532	845	281	178	126	56	35
219-042IV	Verve XS	lvory	1–2 kW	99%	1200	532	845	281	178	126	56	35
RADIANCE 105R												
219-050	Verve XS	Graphite	1–2 kW	99%	1400	532	1045	281	178	126	61	35
219-050RD	Verve XS	Metallic Red	1–2 kW	99%	1400	532	1045	281	178	126	61	35
219-050IV	Verve XS	lvory	1–2 kW	99%	1400	532	1045	281	178	126	61	35
RADIANCE 135R												
219-062	Verve XS	Graphite	1–2 kW	99%	1700	532	1345	281	178	126	69	35
219-062RD	Verve XS	Metallic Red	1–2 kW	99%	1700	532	1345	281	178	126	69	35
219-062IV	Verve XS	lvory	1–2 kW	99%	1700	532	1345	281	178	126	69	35
RADIANCE 195R												
219-070	Verve XS	Graphite	1–2 kW	99%	2300	532	1945	281	178	126	85	35
219-070RD	Verve XS	Metallic Red	1–2 kW	99%	2300	532	1945	281	178	126	85	35
219-070IV	Verve XS	lvory	1–2 kW	99%	2300	532	1945	281	178	126	85	35

Frame dimensions – Radiance inset Verve XS



The above information is to assist in your choice of a suitable Gazco Electric fire. It is not intended to be all the information required to install your fire. This can be obtained from your local Gazco retailer or you can download the full installation instructions from the Gazco website at www.gazco.com





For a cosier world

We have a long tradition of innovation with design and technology. When you select Contura you can therefore count on: Clean burning fires producing world-class natural heat. Our efficient combustion technology gives maximum energy and minimal emissions. Reliability backed by Swedish quality. We manufacture the stoves in Sweden with modern methods using quality materials from reliable suppliers.

Timeless design, shaped for your lifestyle. Contura's design has been thought out in every detail and there are a lot of options, so that you can find exactly what you want.

Contura

NIBE AB Box 134 SE-285 23 Markaryd, Sweden Tel. +46 (0)433 75 100 contura.eu

NIBE GROUP MEMBER

Contura

RADIANCE

Contura is a NIBE Group member and based in Markaryd, Småland. The Contura products are sold throughout Europe and are appreciated for their timeless design, efficiency and high quality.

The Stovax/Gazco Group, also a NIBE Group member, has been dedicated to the development and manufacture of high quality stoves, fires and fireplaces for over 30 years. Today, the Stovax Group is one of UK's leading stove and fireplace manufacturers and exports to over 50 countries worldwide.

NIBE is a Global Group contributing to a more sustainable world with solutions for Indoor Climate and Comfort, as well as components and solutions for Measuring, Controlling, and Electric Heating. NIBE has over 60 years of experience in manufacturing products for both residential and commercial use. It all began in southern Sweden, in the province of Småland. Today, NIBE has operations and sales on five continents.

Made by GAZED